# PF93781

# Submersible Stainless / Cast Iron Sewage Pump



#### **Product Features**

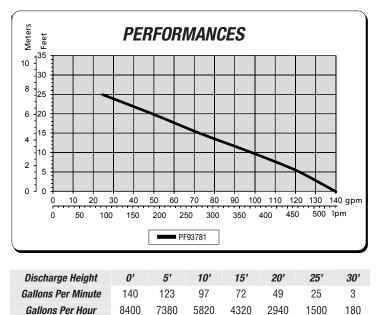
- 1/2 HP submersible sewage pump 12 Amps, 1440 watts with tethered float switch
- Submersible sewage pump for typical residential and commercial applications where materials must be moved upward from a basin to sewer or septic lines or to drainage fields
- Maximum head of 30 feet
- Maximum flow rate of 140 GPM
- 2" Solids handling ability
- Permanent split capacitor motor
- 3450 RPM
- Liquid temperature range 32-120°F
- Solid stainless steel, non-clogging Discharge size 2" FNPT
  - Comes with 15' power cord w/ piggyback plug (on switch cord)



PF93781

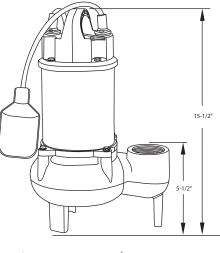
- Stainless steel motor housing
- Cast iron volute

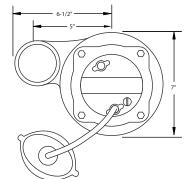
vortex impeller



## Warranty and Codes

These products come complete with installation, operating, care and maintenance instructions. This PROFLO product carries a 3-year limited warranty. In an effort to continually improve our products, FEI will make design changes from time to time. We reserve the right to ship newly designed product to fill any order unless we agree in writing to do otherwise.





## Construction

- Stainless steel housing and cast iron base
- Stainless steel impeller

